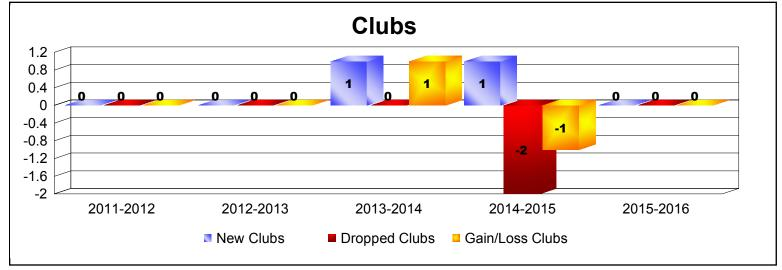
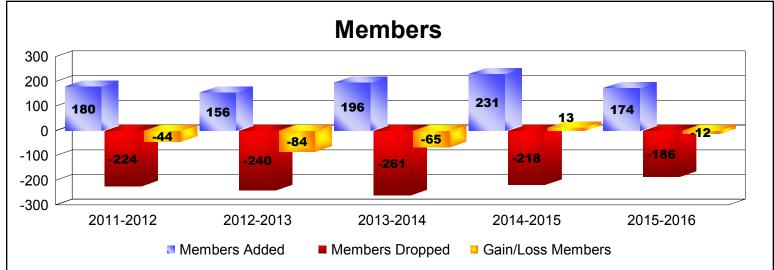
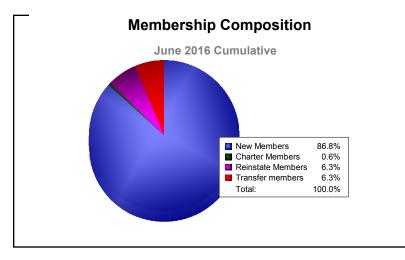
District 16 L

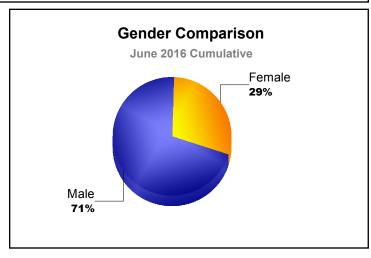
As of June 2016 Cumulative

Year	New Clubs	Dropped Clubs	Gain/ Loss Clubs	New Members	Charter Members	Reinstate Members	Transfer Members	Total Member Added	Total Members Dropped	Gain/ Loss Members
2011-2012	0	0	0	146	4	19	11	180	-224	-44
2012-2013	0	0	0	123	0	6	27	156	-240	-84
2013-2014	1	0	1	137	24	9	26	196	-261	-65
2014-2015	1	-2	-1	190	29	8	4	231	-218	13
2015-2016	0	0	0	151	1	11	11	174	-186	-12
Average	0	0	0	149	12	11	16	187	-226	-38









MBR0065 Page 1 of 1 9/15/2016 10:45:04AM